

End of Day Market Report

Thursday, December 9, 2021



Table of Contents

CAPITAL MARKETS AUTHORITY

هيئة الاسواق المالية CAPITAL MARKETS AUTHORITY Lebanon Eurobonds

Lebanon Credit Default Swaps

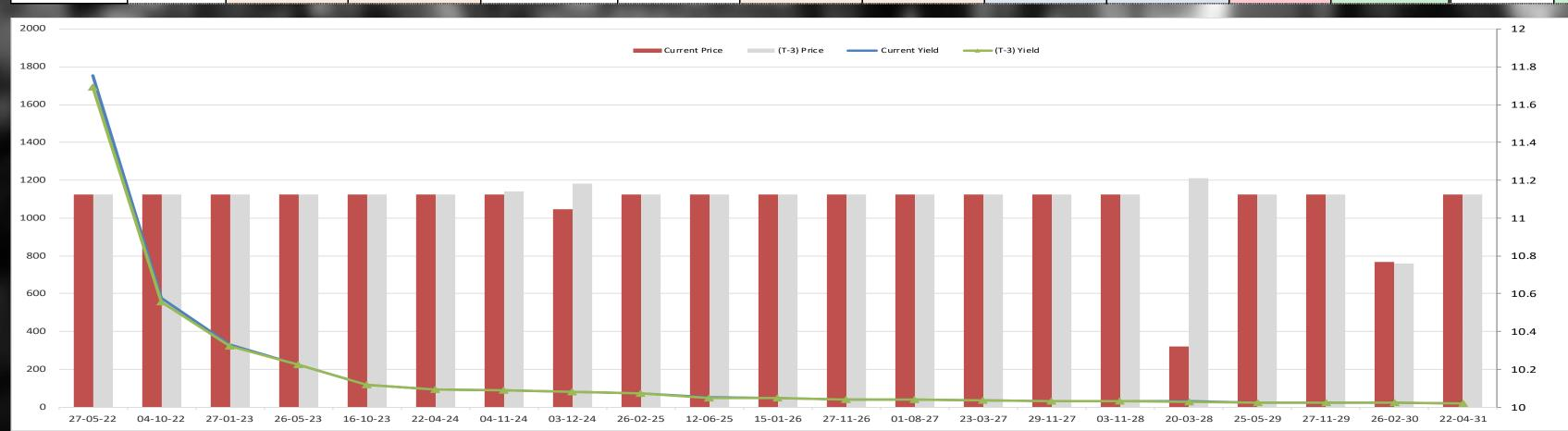
Lebanese Private Sector Eurobonds

Lebanon Credit Rating

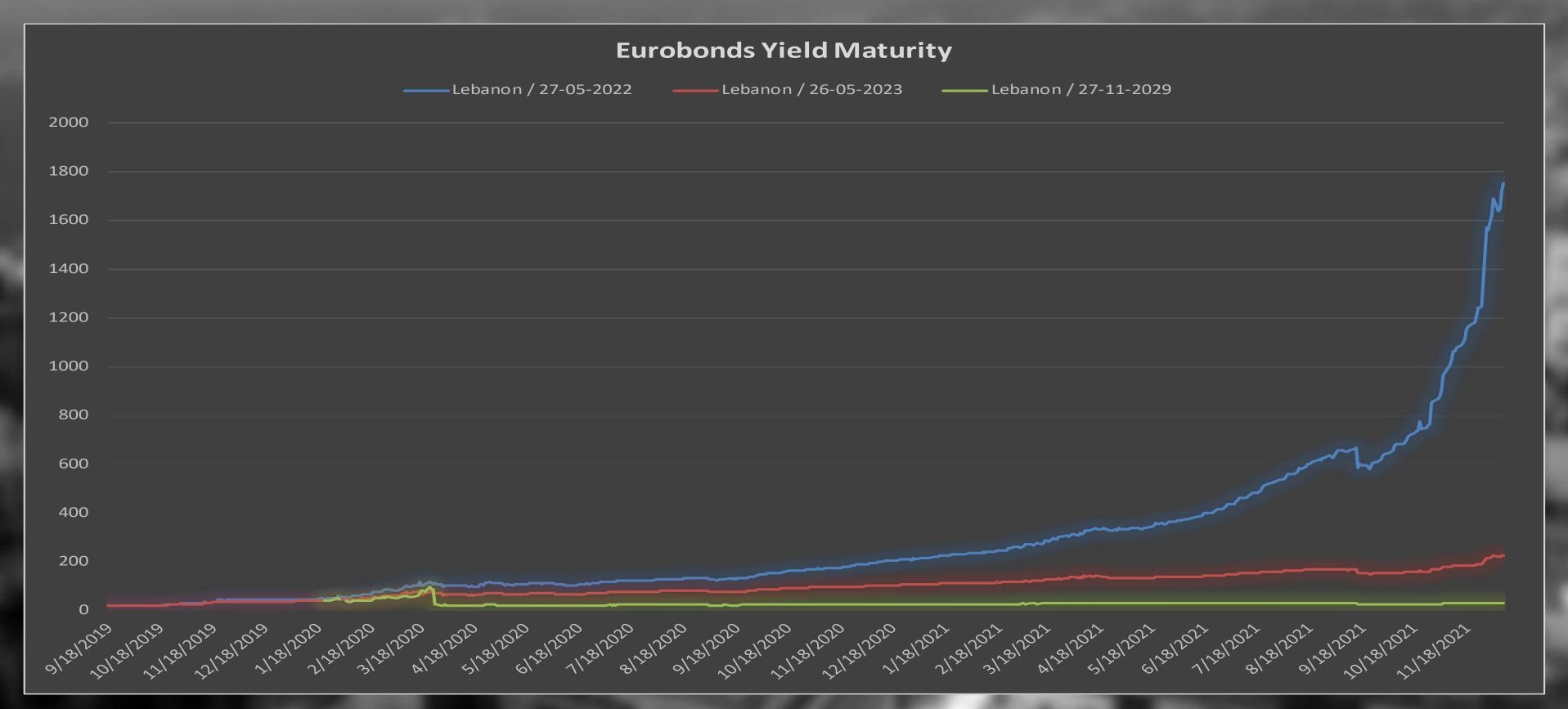
Domestic and International Currencies

Lebanon Eurobonds

		12/6/2021		12/7/2	021	12/8/2021		12/9/2021		Daily % Change		Weekly % Change	
Reuters Ticker	Maturity	Closing Price	Closing Yield	Closing Price	Closing Yield	Closing Price	Closing Yield	Closing Price	Closing Yield	Price	Yield	Price	Yield
LB141987950=	5/27/2022	11.125	1691.738	11.5	1649.068	11.5	1658.943	11.125	1753.631	-3.26%	5.71%	0.00%	3.66%
LB055923779=	10/4/2022	11.125	556.885	11.5	<i>548.451</i>	11.5	551.818	11.125	577.943	-3.26%	4.73%	0.00%	3.78%
LB085936719=	1/27/2023	11.125	324.478	11.5	319.312	11.5	320.53	11.125	332.042	-3.26%	3.59%	0.00%	2.33%
LB141987968=	5/26/2023	11.125	222.221	11.5	218.653	11.5	219.241	11.125	225.857	-3.26%	3.02%	0.00%	1.64%
LB096952406=	10/16/2023	11.125	117.548	11.5	115.676	11.5	115.845	11.125	118.587	-3.26%	2.37%	0.00%	0.88%
LB139634756=	4/22/2024	11.125	91.736	11.5	90.284	11.5	90.388	11.125	92.371	-3.26%	2.19%	0.00%	0.69%
LB131364784=	11/4/2024	11.142	88.807	11.101	89.085	11.208	88.719	11.126	89.374	-0.73%	0.74%	-0.14%	0.64%
LB047173744=	12/3/2024	11.184	81.136	11.34	80.613	11.193	81.266	11.045	82.102	-1.32%	1.03%	-1.24%	1.19%
LB119641756=	2/26/2025	11.125	73.36	11.5	72.206	11.5	72.272	11.125	73.767	-3.26%	2.07%	0.00%	0.55%
LB079315591=	6/12/2025	11.125	49.421	11.5	48.651	11.5	48.681	11.125	49.606	-3.26%	1.90%	0.00%	0.37%
LB224218826=	1/15/2026	11.125	46.091	11.5	<i>45.375</i>	11.5	45.401	11.125	46.252	-3.26%	1.87%	0.00%	0.35%
LB070782065=	11/27/2026	11.125	40.326	11.5	39.701	11.5	39.721	11.125	40.449	-3.26%	1.83%	0.00%	0.31%
LB165508548=	8/1/2027	11.125	38.17	11.5	37.579	11.5	37.597	11.125	38.281	-3.26%	1.82%	0.00%	0.29%
LB158623005=	3/23/2027	11.125	34.468	11.5	33.935	11.5	33.95	11.125	34.558	-3.26%	1.79%	0.00%	0.26%
LB085936689=	11/29/2027	11.125	31.683	11.5	31.194	11.5	31.206	11.125	31.759	-3.26%	1.77%	0.00%	0.24%
LB131367597=	11/3/2028	11.125	29.532	11.5	29.077	11.5	29.088	11.125	29.599	-3.26%	1.76%	0.00%	0.23%
LB172080332=	3/20/2028	11.212	<i>28.4</i> 86	10.38	29.571	10.32	29.663	10.32	29.695	0.00%	0.11%	-7.96%	4.24%
LB141987976=	5/25/2029	11.125	24.851	11.5	24.469	11.5	24.476	11.125	24.897	-3.26%	1.72%	0.00%	0.19%
LB208390864=	11/27/2029	11.125	23.327	11.5	22.969	11.5	22.976	11.125	23.368	-3.26%	1.71%	0.00%	0.18%
LB119641985=	2/26/2030	10.761	22.877	10.784	22.861	10.796	22.855	10.766	22.905	-0.28%	0.22%	0.05%	0.12%
LB139634772=	4/22/2031	11.125	20.139	11.5	19.83	11.5	19.835	11.125	20.17	-3.26%	1.69%	0.00%	0.15%
LB172080553=	11/20/2031	11.125	18.448	11.5	18.166	11.5	18.17	11.125	18.474	-3.26%	1.67%	0.00%	0.14%
LB182423823=	5/17/2033	11.125	16.767	11.5	16.51	11.5	16.514	11.125	16.788	-3.26%	1.66%	0.00%	0.13%
LB158623048=	3/23/2032	11.125	<i>16.4</i> 36	11.5	16.184	11.5	16.188	11.125	16.456	-3.26%	1.66%	0.00%	0.12%
LB182423807=	5/17/2034	11.125	14.886	11.5	14.659	11.5	14.661	11.125	14.903	-3.26%	1.65%	0.00%	0.11%

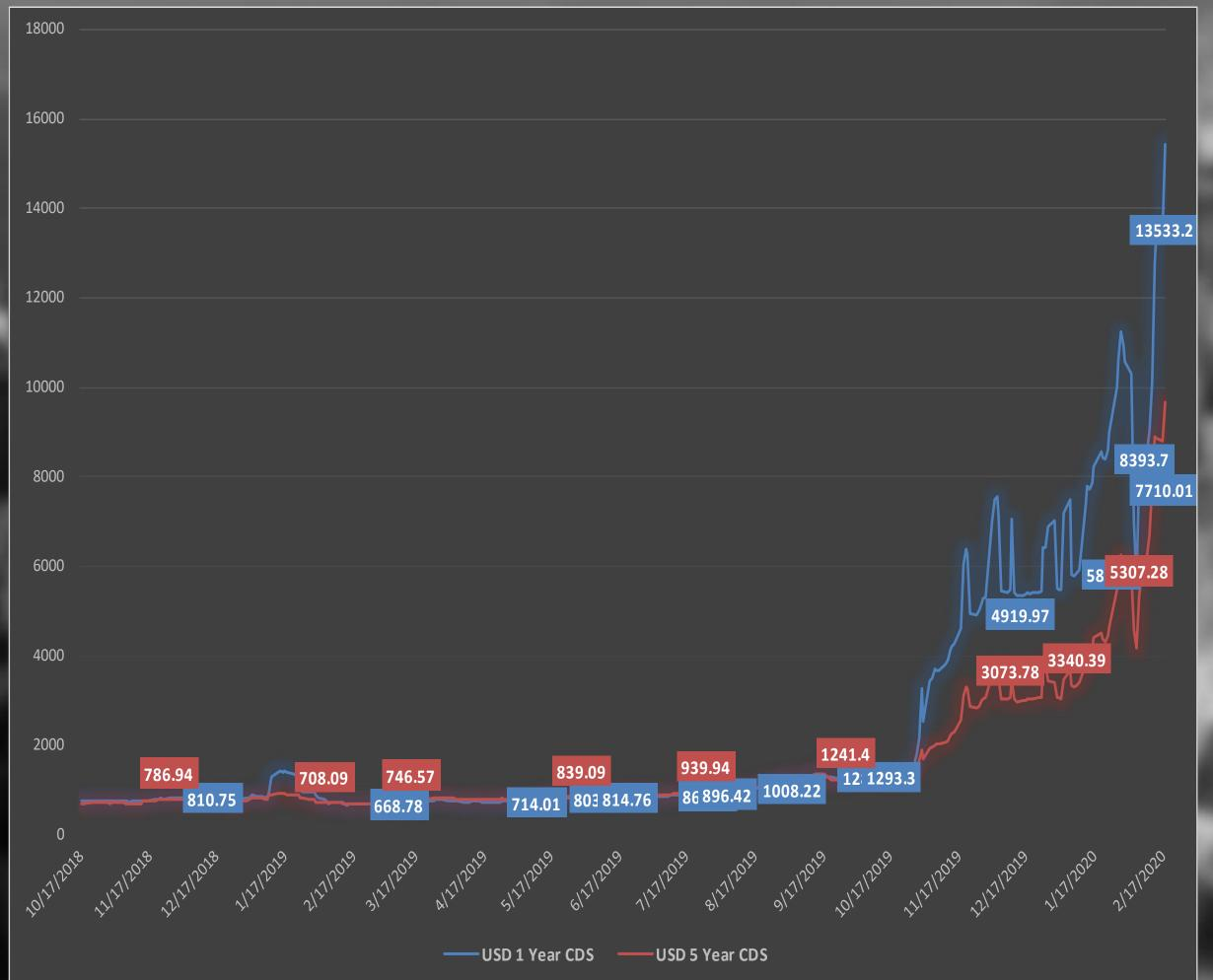


Lebanon Eurobonds



		12/6/2021		12/7/2021		12/8/2021		12/9/2021		Daily % Change		Weekly % Change	
Reuters Ticker	Maturity	Closing Price	Closing Yield	Price	Yield	Price	Yield						
LB141987950=	5/27/2022	11.125	1691.738	11.5	1649.068	11.5	1658.943	11.125	1753.631	-3.26%	5.71%	0.00%	3.66%
LB141987968=	5/26/2023	11.125	222.221	11.5	218.653	11.5	219.241	11.125	225.857	-3.26%	3.02%	0.00%	1.64%
LB208390864=	11/27/2029	11.125	23.327	11.5	22.969	11.5	22.976	11.125	23.368	-3.26%	1.71%	0.00%	0.18%

Lebanon Credit Default Swaps



ŧ		USD 1 Year CDS	USD 5 Year CDS	USD 1 Year CDS	USD 5 Year CDS
P		Mid Spread Close	Mid Spread Close	% Daily Change	%Daily Change
	2/18/2020	15423.93	9664.63	13.97%	9.80%
ī	2/17/2020	13533.2	8802.15	1.57%	-0.67%
i	2/14/2020	13324.01	8861.35	4.25%	-0.42%
	2/13/2020	12781.08	8898.37	26.43%	14.10%
١	2/12/2020	10109.29	7798.62	11.84%	16.18%
ľ	2/11/2020	9038.85	6712.62	5.55%	7.73%
L	2/10/2020	8563.6	6230.9	11.07%	10.77%
۱	2/7/2020	7710.01	5624.93	-3.59%	5.99%
	2/6/2020	7997.16	5307.28	41.56%	27.59%
	2/5/2020	5649.24	4159.67	-19.29%	-8.97%
Ĺ	2/4/2020	6999.12	4569.71	-32.17%	-21.34%
	2/3/2020	10317.98	5809.53	-2.44%	-3.19%
٦	1/31/2020	10575.97	6000.92	-3.49%	-1.19%
	1/30/2020	10957.93	6073.28	-2.57%	-2.95%
ı	1/29/2020	11247.03	6257.59	5.90%	4.68%
	1/28/2020	10620.79	5977.72	5.98%	9.31%
	1/27/2020	10021.4	5468.58	11.54%	17.97%
	1/24/2020	8984.53	4635.67	4.59%	4.43%
	1/23/2020	8590.08	4438.83	2.34%	3.36%
		3 (0.4)			

Lebanese Private Sector Eurobonds

Lebanese Private Sector Eurobonds	Price	Yield	Spread
Bank Audi S.A.L/16-10-2023	45.38	<i>55.79</i>	59.07

← Table of Contents

Lebanon Credit Rating

Foreign Ratings	Fitch				
Short Term	С	8/23/2019			
Long Term	CC	12/12/2019			
Outlook	Neg	12/18/2018			

← Table of Contents Source: Reuters

Historic Credit Rating

Issuer Name	Rating Date	Sector	Subsector Rating Source		Rating Scope	Rating	Rating Direction	Previous Rating
Lebanon, Republic of (Government	27-Jul-20	Public Administration	Executive, Legislative, and Other Genera Moody's Long-ter	m Issuer Rating	Domestic	C	Downgrade	Ca
Lebanon, Republic of (Government	27-Jul-20	Public Administration	Executive, Legislative, and Other Genera Moody's Long-ter	m Issuer Rating	Foreign	C	Downgrade	Ca
Lebanon, Republic of (Government	27-Jul-20	Public Administration	Executive, Legislative, and Other Genera Moody's Most Re	cent Short-term	Foreign	(P)NP	Upgrade	0
Lebanon, Republic of (Government	18-Mar-20	Public Administration	Executive, Legislative, and Other Genera Fitch Long-term I	ssuer Default Ra	Foreign	RD	Downgrade	С
Lebanon, Republic of (Government	9-Mar-20	Public Administration	Executive, Legislative, and Other Genera Fitch Long-term I	ssuer Default Ra	Foreign	C	Downgrade	CC
Lebanon, Republic of (Government	21-Feb-20	Public Administration	Executive, Legislative, and Other Genera Moody's Long-ter	m Issuer Rating	Domestic	Ca	Downgrade	Caa2
Lebanon, Republic of (Government	21-Feb-20	Public Administration	Executive, Legislative, and Other Genera Moody's Long-ter	m Issuer Rating	Foreign	Ca	Downgrade	Caa2
Byblos Bank SAL	29-Jan-20	Finance and Insurance	Credit Intermediation and Related Activi Fitch Long-term I	ssuer Default Ra	Foreign	WD	Downgrade	RD
Byblos Bank SAL	29-Jan-20	Finance and Insurance	Credit Intermediation and Related Activi Fitch Short-term	Issuer Default Ra	Foreign	WD	Downgrade	RD
Bank Audi SAL	29-Jan-20	Finance and Insurance	Credit Intermediation and Related Activi Fitch Long-term I	ssuer Default Ra	Foreign	WD	Downgrade	RD
Bank Audi SAL	29-Jan-20	Finance and Insurance	Credit Intermediation and Related Activi Fitch Short-term	Issuer Default Ra	Foreign	WD	Downgrade	RD
Lebanon, Republic of (Government	12-Dec-19	Public Administration	Executive, Legislative, and Other Genera Fitch Long-term I	ssuer Default Ra	Domestic	CC	Downgrade	CCC
Lebanon, Republic of (Government	12-Dec-19	Public Administration	Executive, Legislative, and Other Genera Fitch Long-term I	ssuer Default Ra	Foreign	CC	Downgrade	CCC
Bank Audi SAL	12-Dec-19	Finance and Insurance	Credit Intermediation and Related Activi Fitch Long-term I	ssuer Default Ra	Foreign	RD	Downgrade	CCC-
Bank Audi SAL	12-Dec-19	Finance and Insurance	Credit Intermediation and Related Activi Fitch Short-term	Issuer Default Ra	Foreign	RD	Downgrade	С
Byblos Bank SAL	11-Dec-19	Finance and Insurance	Credit Intermediation and Related Activi Fitch Long-term I	ssuer Default Ra	Foreign	RD	Downgrade	CCC-
Byblos Bank SAL	11-Dec-19	Finance and Insurance	Credit Intermediation and Related Activi Fitch Short-term	Issuer Default Ra	Foreign	RD	Downgrade	С
Lebanon, Republic of (Government	5-Nov-19	Public Administration	Executive, Legislative, and Other Genera Moody's Long-ter	m Issuer Rating	Domestic	Caa2	Downgrade	Caa1
Lebanon, Republic of (Government	5-Nov-19	Public Administration	Executive, Legislative, and Other Genera Moody's Long-ter	m Issuer Rating	Foreign	Caa2	Downgrade	Caa1
Bank Audi SAL	29-Oct-19	Finance and Insurance	Credit Intermediation and Related Activi Fitch Long-term I	ssuer Default Ra	Foreign	CCC-	Downgrade	CCC
Byblos Bank SAL	28-Oct-19	Finance and Insurance	Credit Intermediation and Related Activi Fitch Long-term I	ssuer Default Ra	Foreign	CCC-	Downgrade	CCC

← Table of Contents Source: Reute

Domestic and International Currencies

	Last
LBP=	1505.7
EUR=	1.1319
GBP=	1.3187
CHF=	0.9225
JPY=	113.47
AUD=	0.7147
CAD=	1.2674
XAU=	1782.1
XAG=	2228

← Table of Contents Source: Reuters

