

End of Day Market Report

Monday, December 20, 2021



Table of Contents

CAPITAL MARKETS AUTHORITY

هيئة الاسواق المالية CAPITAL MARKETS AUTHORITY Lebanon Eurobonds

Lebanon Credit Default Swaps

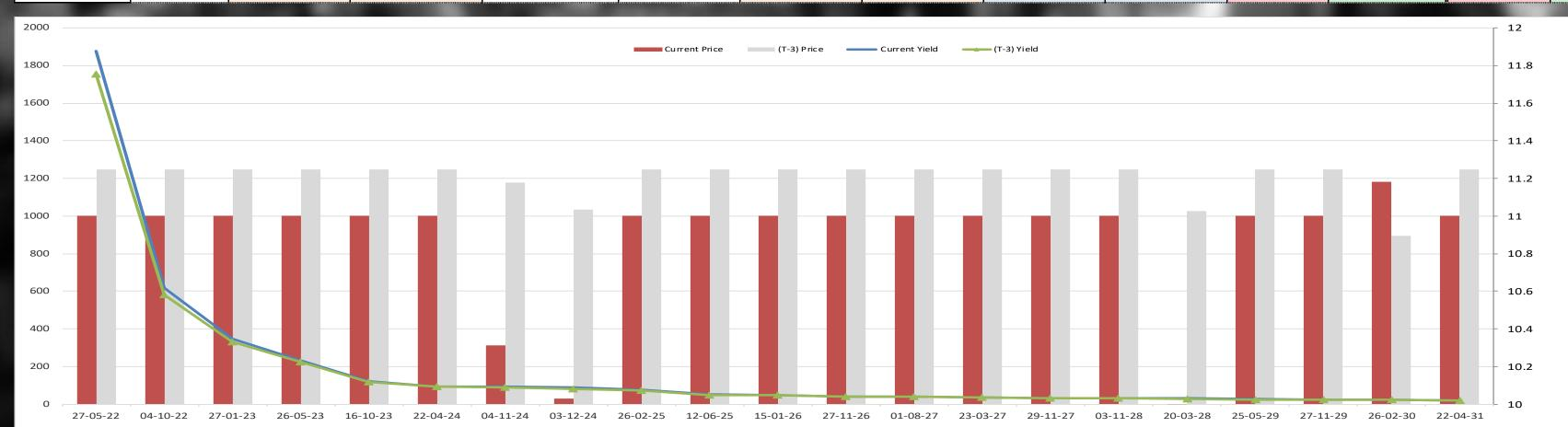
Lebanese Private Sector Eurobonds

Lebanon Credit Rating

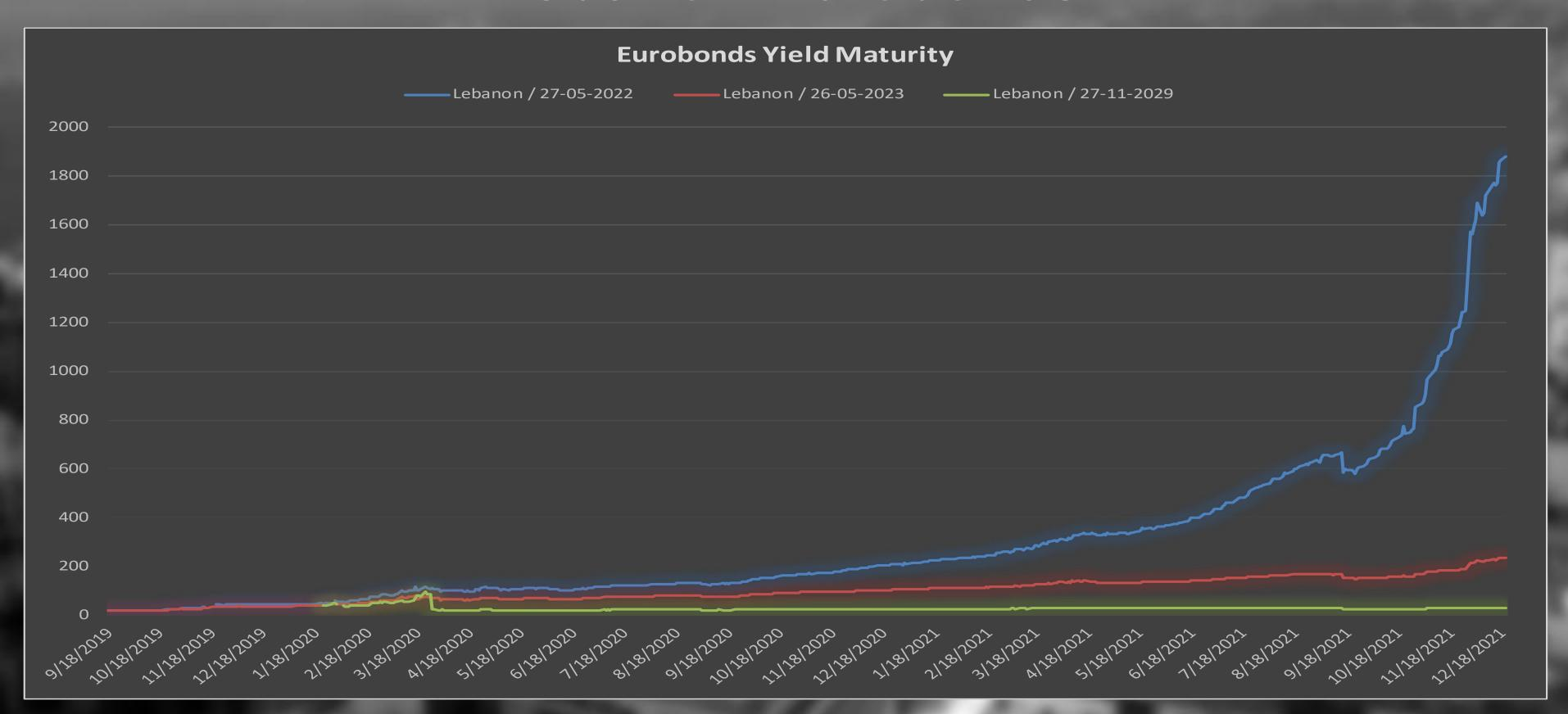
Domestic and International Currencies

Lebanon Eurobonds

		12/17/2021		12/18/2021		12/19/2021		12/20/2021		Daily % Change		Weekly % Change	
Reuters Ticker	Maturity	Closing Price	Closing Yield	Closing Price	Closing Yield	Closing Price	Closing Yield	Closing Price	Closing Yield	Price	Yield	Price	Yield
LB141987950=	5/27/2022	11.25	1753.086	11.25	1775	11.25	1808.917	11	1879.179	-2.22%	3.88%	-2.22%	7.19%
LB055923779=	10/4/2022	11.25	579.844	11.25	587.274	11.25	598.752	11	618.29	-2.22%	3.26%	-2.22%	6.63%
LB085936719=	1/27/2023	11.25	331.97	11.25	334.578	11.25	338.565	11	346.844	-2.22%	2.45%	-2.22%	4.48%
LB141987968=	5/26/2023	11.25	225. <i>44</i> 8	11.25	226.688	11.25	228.572	11	233.24	-2.22%	2.04%	-2.22%	3.46%
LB096952406=	10/16/2023	11.25	118.181	11.25	118.531	11.25	119.059	11	120.956	-2.22%	1.59%	-2.22%	2.35%
LB139634756=	4/22/2024	11.25	92.019	11.25	92.233	11.25	92.554	11	93.92	-2.22%	1.48%	-2.22%	2.07%
LB131364784=	11/4/2024	11.177	89.351	10.457	92.825	10. 4 55	93.15	10.314	94.038	-1.35%	0.95%	<i>-7.7</i> 2%	5.25%
LB047173744=	12/3/2024	11.033	82.318	10.562	<i>84.4</i> 25	10.19	86.295	10.03	87.189	-1.57%	1.04%	-9.09%	5.92%
LB119641756=	2/26/2025	11.25	73.466	11.25	73.602	11.25	73.808	11	74.833	-2.22%	1.39%	-2.22%	1.86%
LB079315591=	6/12/2025	11.25	49.387	11.25	49.449	11.25	49.542	11	50.173	-2.22%	1.27%	-2.22%	1.59%
LB224218826=	1/15/2026	11.25	46.046	11.25	46.099	11.25	46.18	11	46.762	-2.22%	1.26%	-2.22%	1.55%
LB070782065=	11/27/2026	11.25	40.265	11.25	40.306	11.25	40.368	11	40.865	-2.22%	1.23%	-2.22%	1.49%
LB165508548=	8/1/2027	11.25	38.105	11.25	38.142	11.25	38.198	11	38.664	-2.22%	1.22%	-2.22%	1.47%
LB158623005=	3/23/2027	11.25	34.398	11.25	<i>34.4</i> 28	11.25	34.473	11	34.887	-2.22%	1.20%	-2.22%	1.42%
LB085936689=	11/29/2027	11.25	31.611	11.25	31.636	11.25	31.674	11	32.051	-2.22%	1.19%	-2.22%	1.39%
LB131367597=	11/3/2028	11.25	29.459	11.25	29.482	11.25	29.515	11	29.862	-2.22%	1.18%	-2.22%	1.37%
LB172080332=	3/20/2028	11.025	28.792	10.727	29.196	10.25	29.866	9.829	30.478	-4.11%	2.05%	-10.85%	5.86%
LB141987976=	5/25/2029	11.25	24.779	11.25	24.794	11.25	24.818	11	25.104	-2.22%	1.15%	-2.22%	1.31%
LB208390864=	11/27/2029	11.25	23.257	11.25	23.27	11.25	23.291	11	23.558	-2.22%	1.15%	-2.22%	1.29%
LB119641985=	2/26/2030	10.894	22.79	10.803	22.894	10.865	22.851	11.181	22.553	2.91%	-1.30%	2.63%	-1.04%
LB139634772=	4/22/2031	11.25	20.072	11.25	20.082	11.25	20.098	11	20.325	-2.22%	1.13%	-2.22%	1.26%
LB172080553=	11/20/2031	11.25	18.384	11.25	18.393	11.25	18.406	11	18.612	-2.22%	1.12%	-2.22%	1.24%
LB182423823=	5/17/2033	11.25	16.706	11.25	16.713	11.25	16.724	11	16.91	-2.22%	1.11%	-2.22%	1.22%
LB158623048=	3/23/2032	11.25	16.376	11.25	16.383	11.25	16.393	11	16.575	-2.22%	1.11%	-2.22%	1.22%
LB182423807=	5/17/2034	11.25	14.83	11.25	14.835	11.25	14.844	11	15.008	-2.22%	1.10%	-2.22%	1.20%

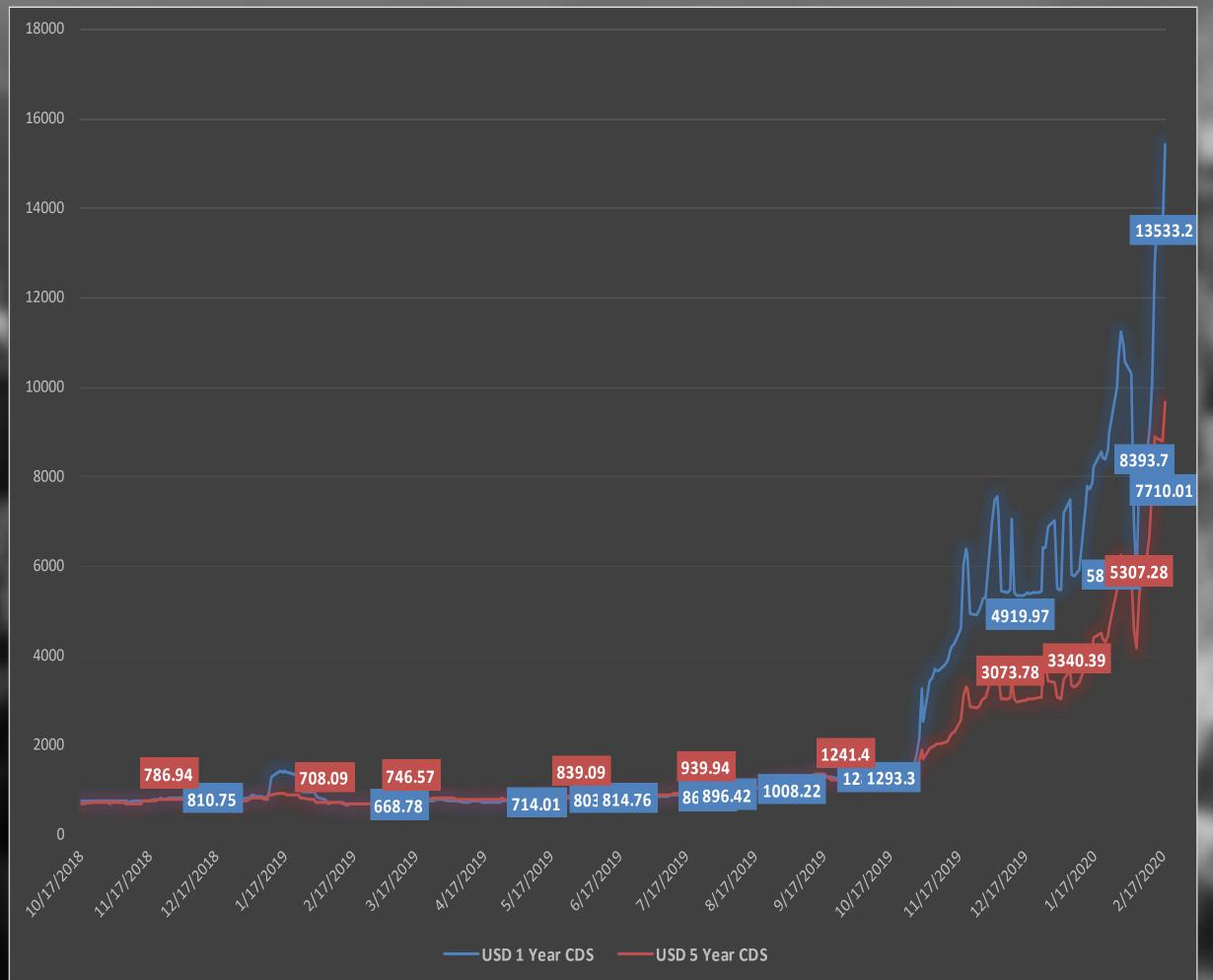


Lebanon Eurobonds



		12/17/2021		12/18/2021		12/19/2021		12/20/2021		Daily % Change		Weekly % Change	
Reuters Ticker	Maturity	Closing Price	Closing Yield	Price	Yield	Price	Yield						
LB141987950=	5/27/2022	11.25	1753.086	11.25	1775	11.25	1808.917	11	1879.179	-2.22%	3.88%	-2.22%	7.19%
LB141987968=	5/26/2023	11.25	225.448	11.25	226.688	11.25	228.572	11	233.24	-2.22%	2.04%	-2.22%	3.46%
LB208390864=	11/27/2029	11.25	23.257	11.25	23.27	11.25	23.291	11	23.558	-2.22%	1.15%	-2.22%	1.29%

Lebanon Credit Default Swaps



ŧ		USD 1 Year CDS	USD 5 Year CDS	USD 1 Year CDS	USD 5 Year CDS
P		Mid Spread Close	Mid Spread Close	% Daily Change	%Daily Change
	2/18/2020	15423.93	9664.63	13.97%	9.80%
ī	2/17/2020	13533.2	8802.15	1.57%	-0.67%
i	2/14/2020	13324.01	8861.35	4.25%	-0.42%
	2/13/2020	12781.08	8898.37	26.43%	14.10%
١	2/12/2020	10109.29	7798.62	11.84%	16.18%
ľ	2/11/2020	9038.85	6712.62	5.55%	7.73%
L	2/10/2020	8563.6	6230.9	11.07%	10.77%
۱	2/7/2020	7710.01	5624.93	-3.59%	5.99%
	2/6/2020	7997.16	5307.28	41.56%	27.59%
	2/5/2020	5649.24	4159.67	-19.29%	-8.97%
Ĺ	2/4/2020	6999.12	4569.71	-32.17%	-21.34%
	2/3/2020	10317.98	5809.53	-2.44%	-3.19%
٦	1/31/2020	10575.97	6000.92	-3.49%	-1.19%
	1/30/2020	10957.93	6073.28	-2.57%	-2.95%
ı	1/29/2020	11247.03	6257.59	5.90%	4.68%
	1/28/2020	10620.79	5977.72	5.98%	9.31%
	1/27/2020	10021.4	5468.58	11.54%	17.97%
	1/24/2020	8984.53	4635.67	4.59%	4.43%
	1/23/2020	8590.08	4438.83	2.34%	3.36%
		3 (0.4)			

Lebanese Private Sector Eurobonds

Lebanese Private Sector Eurobonds	Price	Yield	Spread
Bank Audi S.A.L/16-10-2023	45.38	<i>55.79</i>	59.07

← Table of Contents

Lebanon Credit Rating

Foreign Ratings	Fitch				
Short Term	С	8/23/2019			
Long Term	CC	12/12/2019			
Outlook	Neg	12/18/2018			

← Table of Contents Source: Reuters

Historic Credit Rating

Issuer Name	Rating Date	Sector	Subsector Rating Source	Rating Scope	Rating	Rating Direction	Previous Rating
Lebanon, Republic of (Government	27-Jul-20	Public Administration	Executive, Legislative, and Other Genera Moody's Long-term Issuer Rating	Domestic	С	Downgrade	Ca
Lebanon, Republic of (Government	27-Jul-20	Public Administration	Executive, Legislative, and Other Genera Moody's Long-term Issuer Rating	Foreign	С	Downgrade	Ca
Lebanon, Republic of (Government	27-Jul-20	Public Administration	Executive, Legislative, and Other Genera Moody's Most Recent Short-term	Foreign	(P)NP	Upgrade	0
Lebanon, Republic of (Government	18-Mar-20	Public Administration	Executive, Legislative, and Other Genera Fitch Long-term Issuer Default Rat	Foreign	RD	Downgrade	С
Lebanon, Republic of (Government	9-Mar-20	Public Administration	Executive, Legislative, and Other Genera Fitch Long-term Issuer Default Rat	Foreign	С	Downgrade	CC
Lebanon, Republic of (Government	21-Feb-20	Public Administration	Executive, Legislative, and Other Genera Moody's Long-term Issuer Rating	Domestic	Ca	Downgrade	Caa2
Lebanon, Republic of (Government	21-Feb-20	Public Administration	Executive, Legislative, and Other Genera Moody's Long-term Issuer Rating	Foreign	Ca	Downgrade	Caa2
Byblos Bank SAL	29-Jan-20	Finance and Insurance	Credit Intermediation and Related Activi Fitch Long-term Issuer Default Rat	Foreign	WD	Downgrade	RD
Byblos Bank SAL	29-Jan-20	Finance and Insurance	Credit Intermediation and Related Activi Fitch Short-term Issuer Default Ra	Foreign	WD	Downgrade	RD
Bank Audi SAL	29-Jan-20	Finance and Insurance	Credit Intermediation and Related Activi Fitch Long-term Issuer Default Rat	Foreign	WD	Downgrade	RD
Bank Audi SAL	29-Jan-20	Finance and Insurance	Credit Intermediation and Related Activi Fitch Short-term Issuer Default Ra	Foreign	WD	Downgrade	RD
Lebanon, Republic of (Government	12-Dec-19	Public Administration	Executive, Legislative, and Other Genera Fitch Long-term Issuer Default Rat	Domestic	CC	Downgrade	CCC
Lebanon, Republic of (Government	12-Dec-19	Public Administration	Executive, Legislative, and Other Genera Fitch Long-term Issuer Default Rat	Foreign	CC	Downgrade	CCC
Bank Audi SAL	12-Dec-19	Finance and Insurance	Credit Intermediation and Related Activi Fitch Long-term Issuer Default Rat	Foreign	RD	Downgrade	CCC-
Bank Audi SAL	12-Dec-19	Finance and Insurance	Credit Intermediation and Related Activi Fitch Short-term Issuer Default Ra	Foreign	RD	Downgrade	С
Byblos Bank SAL	11-Dec-19	Finance and Insurance	Credit Intermediation and Related Activi Fitch Long-term Issuer Default Rat	Foreign	RD	Downgrade	CCC-
Byblos Bank SAL	11-Dec-19	Finance and Insurance	Credit Intermediation and Related Activi Fitch Short-term Issuer Default Ra	Foreign	RD	Downgrade	С
Lebanon, Republic of (Government	5-Nov-19	Public Administration	Executive, Legislative, and Other Genera Moody's Long-term Issuer Rating	Domestic	Caa2	Downgrade	Caa1
Lebanon, Republic of (Government	5-Nov-19	Public Administration	Executive, Legislative, and Other Genera Moody's Long-term Issuer Rating	Foreign	Caa2	Downgrade	Caa1
Bank Audi SAL	29-Oct-19	Finance and Insurance	Credit Intermediation and Related Activi Fitch Long-term Issuer Default Rat	Foreign	CCC-	Downgrade	CCC
Byblos Bank SAL	28-Oct-19	Finance and Insurance	Credit Intermediation and Related Activi Fitch Long-term Issuer Default Rat	Foreign	CCC-	Downgrade	CCC

← Table of Contents Source: Reute

Domestic and International Currencies

	Last
LBP=	1505.5
EUR=	1.1269
GBP=	1.32
CHF=	0.9235
JPY=	113.61
AUD=	0.711
CAD=	1.2914
XAU=	1797.21
XAG=	2231

← Table of Contents Source: Reuters

