



Table of Contents

CAPITAL MARKETS AUTHORITY

هيئة الاسواق المالية CAPITAL MARKETS AUTHORITY Lebanon Eurobonds

Lebanon Credit Default Swaps

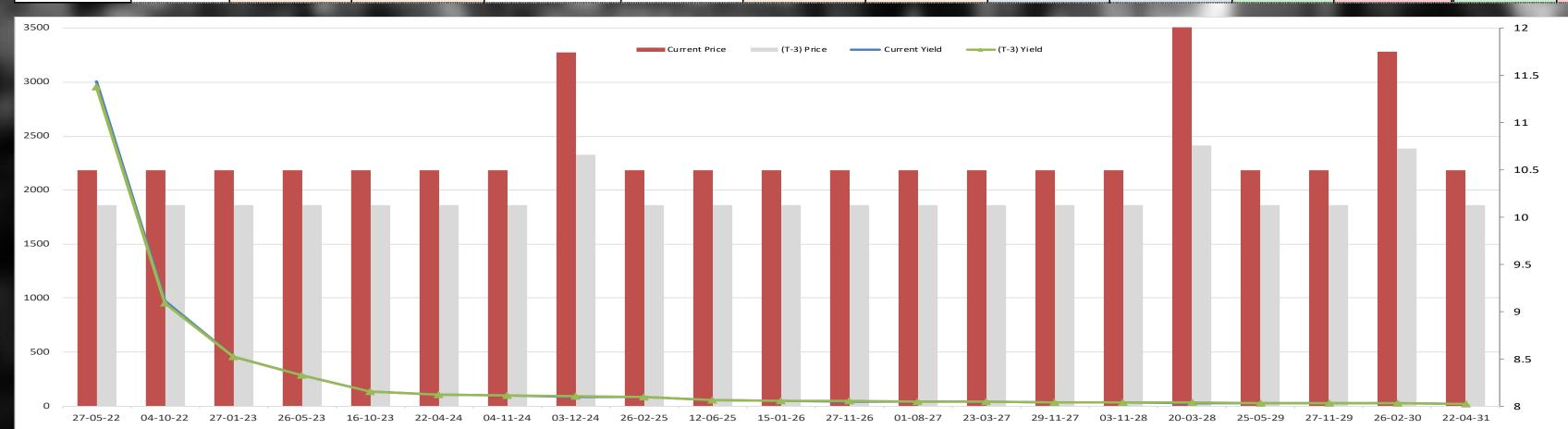
Lebanese Private Sector Eurobonds

Lebanon Credit Rating

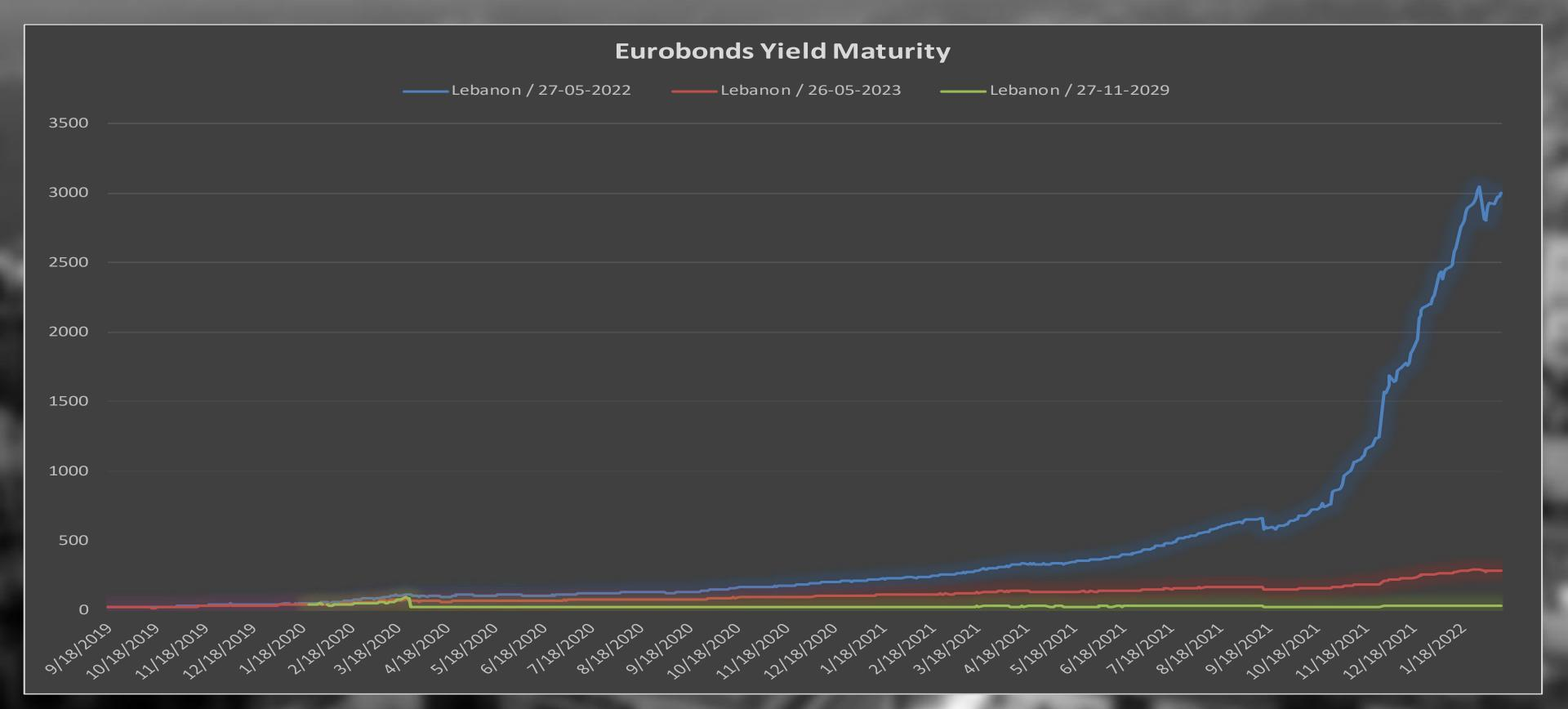
Domestic and International Currencies

Lebanon Eurobonds

		2/7/2022		2/8/20	2/8/2022		2/10/2022		2/11/2022		Daily % Change		Weekly % Change	
Reuters Ticker	Maturity	Closing Price	Closing Yield	Closing Price	Closing Yield	Closing Price	Closing Yield	Closing Price	Closing Yield	Price	Yield	Price	Yield	
LB141987950=	5/27/2022	10.125	2958.848	10.25	2945.977	10.25	3060.384	10.5	3008.403	2.44%	-1.70%	3.70%	1.67%	
LB055923779=	10/4/2022	10.125	955.727	10.25	953.484	10.25	989.176	10.5	975.982	2.44%	-1.33%	3.70%	2.12%	
LB085936719=	1/27/2023	10.125	453.854	10.25	451.927	10.25	460.973	10.5	454.928	2.44%	-1.31%	3.70%	0.24%	
LB141987968=	5/26/2023	10.125	283. <i>4</i> 92	10.25	282.118	10.25	285.805	10.5	282.183	2.44%	-1.27%	3.70%	-0.46%	
LB096952406=	10/16/2023	10.125	136.35	10.25	135.634	10.25	136.517	10.5	134.889	2.44%	-1.19%	3.70%	-1.07%	
LB139634756=	4/22/2024	10.125	103.938	10.25	103.386	10.25	103.902	10.5	102.688	2.44%	-1.17%	3.70%	-1.20%	
LB131364784=	11/4/2024	10.125	100.322	10.25	99.788	10.25	100.27	10.5	99.101	2.44%	-1.17%	3.70%	-1.22%	
LB047173744=	12/3/2024	10.658	88.784	10.478	89.69	10.831	88.503	11.745	84.768	8.44%	-4.22%	10.20%	-4.52%	
LB119641756=	2/26/2025	10.125	81.74	10.25	81.303	10.25	81.624	10.5	80.685	2.44%	-1.15%	3.70%	-1.29%	
LB079315591=	6/12/2025	10.125	53.884	10.25	53.594	10.25	53.734	10.5	53.131	2.44%	-1.12%	3.70%	-1.40%	
LB224218826=	1/15/2026	10.125	50.102	10.25	49.833	10.25	49.954	10.5	49.395	2.44%	-1.12%	3.70%	-1.41%	
LB070782065=	11/27/2026	10.125	43.607	10.25	43.373	10.25	43.464	10.5	42.981	2.44%	-1.11%	3.70%	-1.44%	
LB165508548=	8/1/2027	10.125	41.196	10.125	41.216	10.125	41.299	10.5	40.601	3.70%	-1.69%	3.70%	-1.44%	
LB158623005=	3/23/2027	10.125	37.076	10.25	36.876	10.25	36.943	10.5	36.534	2.44%	-1.11%	3.70%	-1.46%	
LB085936689=	11/29/2027	10.125	33.994	10.25	33.812	10.25	33.867	10.5	33.494	2.44%	-1.10%	3.70%	-1.47%	
LB131367597=	11/3/2028	10.125	31.626	10.25	31.456	10.25	31.504	10.5	31.158	2.44%	-1.10%	3.70%	-1.48%	
LB172080332=	3/20/2028	10.76	29.714	10.82	29.645	10.85	29.649	12.597	27.536	16.10%	-7.13%	17.07%	-7.33%	
LB141987976=	5/25/2029	10.125	26.5	10.25	26.358	10.25	26.391	10.5	26.103	2.44%	-1.09%	3.70%	-1.50%	
LB208390864=	11/27/2029	10.125	24.841	10.125	24.849	10.125	24.879	10.5	<i>24.4</i> 68	3.70%	-1.65%	3.70%	-1.50%	
LB119641985=	2/26/2030	10.727	23.316	10.91	23.137	10.967	23.106	11.75	22.353	7.14%	-3.26%	9.54%	-4.13%	
LB139634772=	4/22/2031	10.125	21.385	10.375	21.151	10.375	21.173	10.5	21.06	1.20%	-0.53%	3.70%	-1.52%	
LB172080553=	11/20/2031	10.125	19.56	10.375	19.346	10.375	19.365	10.5	19.262	1.20%	-0.53%	3.70%	-1.52%	
LB182423823=	5/17/2033	10.125	17.75	10.25	17.655	10.25	17.67	10.5	17.479	2.44%	-1.08%	3.70%	-1.53%	
LB158623048=	3/23/2032	10.125	17.395	10.25	17.301	10.25	17.316	10.5	17.128	2.44%	-1.09%	3.70%	-1.53%	
LB182423807=	5/17/2034	10.125	15.733	10.25	15.648	10.25	15.66	10.5	15.491	2.44%	-1.08%	3.70%	-1.54%	

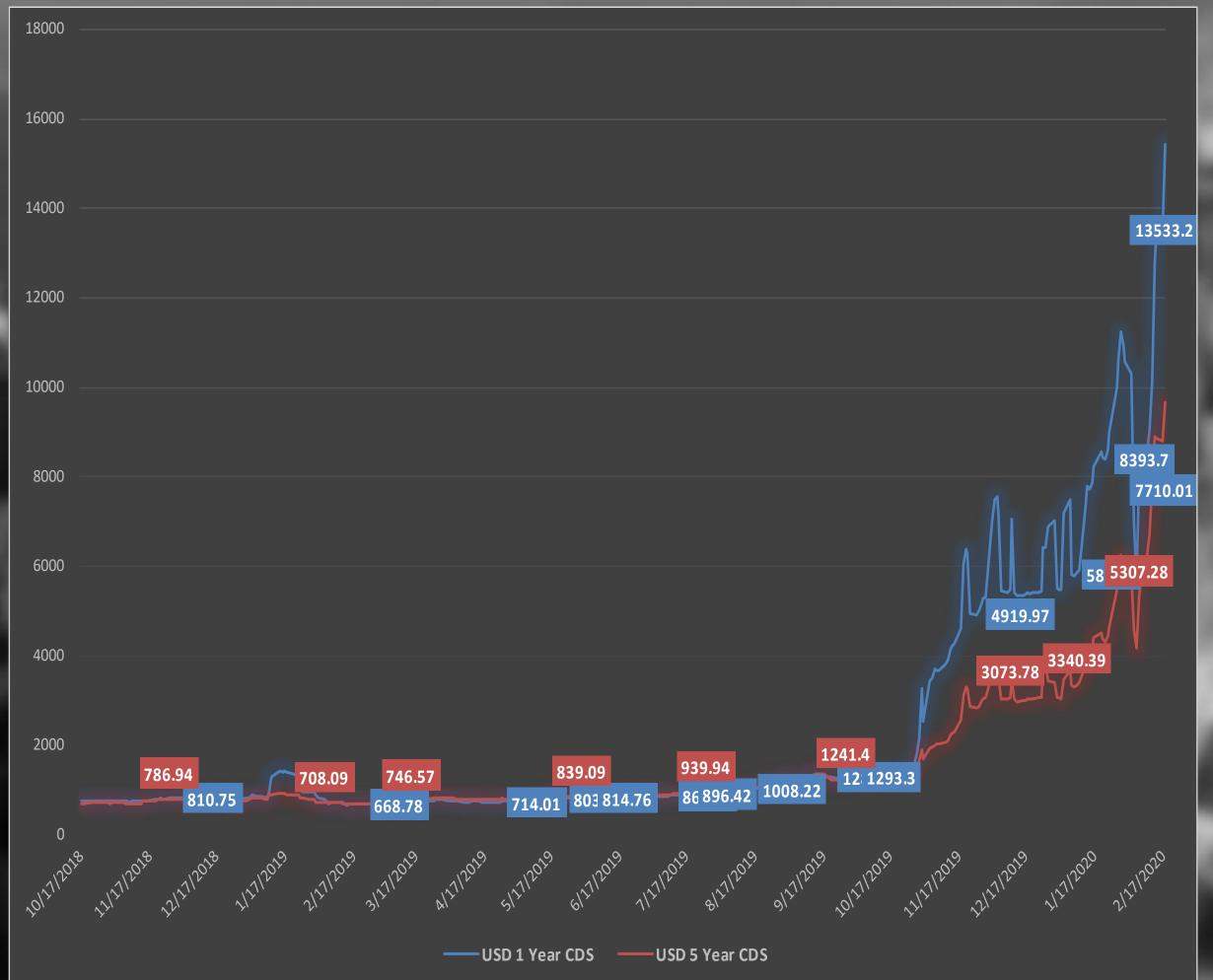


Lebanon Eurobonds



		2/7/2022		2/8/2022		2/10/2022		2/11/2022		Daily % Change		Weekly % Change	
Reuters Ticker	Maturity	Closing Price	Closing Yield	Price	Yield	Price	Yield						
LB141987950=	5/27/2022	10.125	2958.848	10.25	2945.977	10.25	3060.384	10.5	3008.403	2.44%	-1.70%	3.70%	1.67%
LB141987968=	5/26/2023	10.125	283.492	10.25	282.118	10.25	285.805	10.5	282.183	2.44%	-1.27%	3.70%	-0.46%
LB208390864=	11/27/2029	10.125	24.841	10.125	24.849	10.125	24.879	10.5	24.468	3.70%	-1.65%	3.70%	-1.50%

Lebanon Credit Default Swaps



ŧ		USD 1 Year CDS	USD 5 Year CDS	USD 1 Year CDS	USD 5 Year CDS
P		Mid Spread Close	Mid Spread Close	% Daily Change	%Daily Change
	2/18/2020	15423.93	9664.63	13.97%	9.80%
ī	2/17/2020	13533.2	8802.15	1.57%	-0.67%
i	2/14/2020	13324.01	8861.35	4.25%	-0.42%
	2/13/2020	12781.08	8898.37	26.43%	14.10%
١	2/12/2020	10109.29	7798.62	11.84%	16.18%
ľ	2/11/2020	9038.85	6712.62	5.55%	7.73%
L	2/10/2020	8563.6	6230.9	11.07%	10.77%
۱	2/7/2020	7710.01	5624.93	-3.59%	5.99%
	2/6/2020	7997.16	5307.28	41.56%	27.59%
	2/5/2020	5649.24	4159.67	-19.29%	-8.97%
Ĺ	2/4/2020	6999.12	4569.71	-32.17%	-21.34%
	2/3/2020	10317.98	5809.53	-2.44%	-3.19%
٦	1/31/2020	10575.97	6000.92	-3.49%	-1.19%
	1/30/2020	10957.93	6073.28	-2.57%	-2.95%
ı	1/29/2020	11247.03	6257.59	5.90%	4.68%
	1/28/2020	10620.79	5977.72	5.98%	9.31%
	1/27/2020	10021.4	5468.58	11.54%	17.97%
	1/24/2020	8984.53	4635.67	4.59%	4.43%
	1/23/2020	8590.08	4438.83	2.34%	3.36%
		3 (0.4)			

Lebanese Private Sector Eurobonds

Lebanese Private Sector Eurobonds	Price	Yield	Spread
Bank Audi S.A.L/16-10-2023	45.38	<i>55.79</i>	59.07

← Table of Contents

Lebanon Credit Rating

Foreign Ratings	Fitch				
Short Term	С	8/23/2019			
Long Term	CC	12/12/2019			
Outlook	Neg	12/18/2018			

← Table of Contents Source: Reuters

Historic Credit Rating

Issuer Name	Rating Date	Sector	Subsector Rating	Source	Rating Scope	Rating	Rating Direction	Previous Rating
						•		^
Lebanon, Republic of (Government			Executive, Legislative, and Other Genera Moody				Downgrade	Ca
Lebanon, Republic of (Government			Executive, Legislative, and Other Genera Moody		•	C	Downgrade	Ca
Lebanon, Republic of (Government	27-Jul-20	Public Administration	Executive, Legislative, and Other Genera Moody	y's Most Recent Short-term	Foreign	(P)NP	Upgrade	0
Lebanon, Republic of (Government	18-Mar-20	Public Administration	Executive, Legislative, and Other Genera Fitch L	ong-term Issuer Default Ra	Foreign	RD	Downgrade	C
Lebanon, Republic of (Government	9-Mar-20	Public Administration	Executive, Legislative, and Other Genera Fitch L	ong-term Issuer Default Ra	Foreign	C	Downgrade	CC
Lebanon, Republic of (Government	21-Feb-20	Public Administration	Executive, Legislative, and Other Genera Moody	's Long-term Issuer Rating	Domestic	Ca	Downgrade	Caa2
Lebanon, Republic of (Government	21-Feb-20	Public Administration	Executive, Legislative, and Other Genera Moody	's Long-term Issuer Rating	Foreign	Ca	Downgrade	Caa2
Byblos Bank SAL	29-Jan-20	Finance and Insurance	Credit Intermediation and Related Activi Fitch L	ong-term Issuer Default Ra	Foreign	WD	Downgrade	RD
Byblos Bank SAL	29-Jan-20	Finance and Insurance	Credit Intermediation and Related Activi Fitch S	hort-term Issuer Default Ra	Foreign	WD	Downgrade	RD
Bank Audi SAL	29-Jan-20	Finance and Insurance	Credit Intermediation and Related Activi Fitch L	ong-term Issuer Default Ra	Foreign	WD	Downgrade	RD
Bank Audi SAL	29-Jan-20	Finance and Insurance	Credit Intermediation and Related Activi Fitch S	hort-term Issuer Default Ra	Foreign	WD	Downgrade	RD
Lebanon, Republic of (Government	12-Dec-19	Public Administration	Executive, Legislative, and Other Genera Fitch L	ong-term Issuer Default Ra	Domestic	CC	Downgrade	CCC
Lebanon, Republic of (Government	12-Dec-19	Public Administration	Executive, Legislative, and Other Genera Fitch L	ong-term Issuer Default Ra	Foreign	CC	Downgrade	CCC
Bank Audi SAL	12-Dec-19	Finance and Insurance	Credit Intermediation and Related Activi Fitch L	ong-term Issuer Default Ra	Foreign	RD	Downgrade	CCC-
Bank Audi SAL	12-Dec-19	Finance and Insurance	Credit Intermediation and Related Activi Fitch S	hort-term Issuer Default Ra	Foreign	RD	Downgrade	С
Byblos Bank SAL	11-Dec-19	Finance and Insurance	Credit Intermediation and Related Activi Fitch L	ong-term Issuer Default Ra	Foreign	RD	Downgrade	CCC-
Byblos Bank SAL	11-Dec-19	Finance and Insurance	Credit Intermediation and Related Activi Fitch S	hort-term Issuer Default Ra	Foreign	RD	Downgrade	С
Lebanon, Republic of (Government	5-Nov-19	Public Administration	Executive, Legislative, and Other Genera Moody	's Long-term Issuer Rating	Domestic	Caa2	Downgrade	Caa1
Lebanon, Republic of (Government	5-Nov-19	Public Administration	Executive, Legislative, and Other Genera Moody	's Long-term Issuer Rating	Foreign	Caa2	Downgrade	Caa1
Bank Audi SAL	29-Oct-19	Finance and Insurance	Credit Intermediation and Related Activi Fitch L	ong-term Issuer Default Ra	Foreign	CCC-	Downgrade	CCC
Byblos Bank SAL	28-Oct-19	Finance and Insurance	Credit Intermediation and Related Activi Fitch L	ong-term Issuer Default Ra	Foreign	CCC-	Downgrade	CCC

← Table of Contents Source: Reute

Domestic and International Currencies

	Last
LBP=	1505.7
EUR=	1.1406
GBP=	1.3581
CHF=	0.9263
JPY=	115.92
AUD=	0.7145
CAD=	1.2709
XAU=	1827.81
XAG=	2294

← Table of Contents Source: Reuters

