

End of Day Market Report

Tuesday, February 15, 2022



Table of Contents

CAPITAL MARKETS AUTHORITY

هيئة الاسواق المالية CAPITAL MARKETS AUTHORITY Lebanon Eurobonds

Lebanon Credit Default Swaps

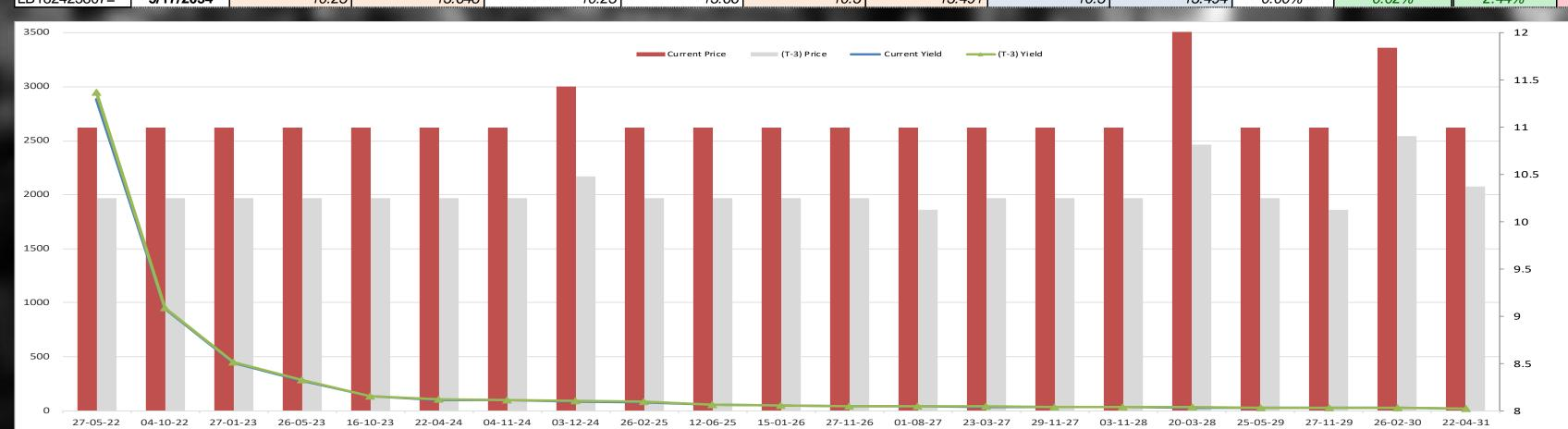
Lebanese Private Sector Eurobonds

Lebanon Credit Rating

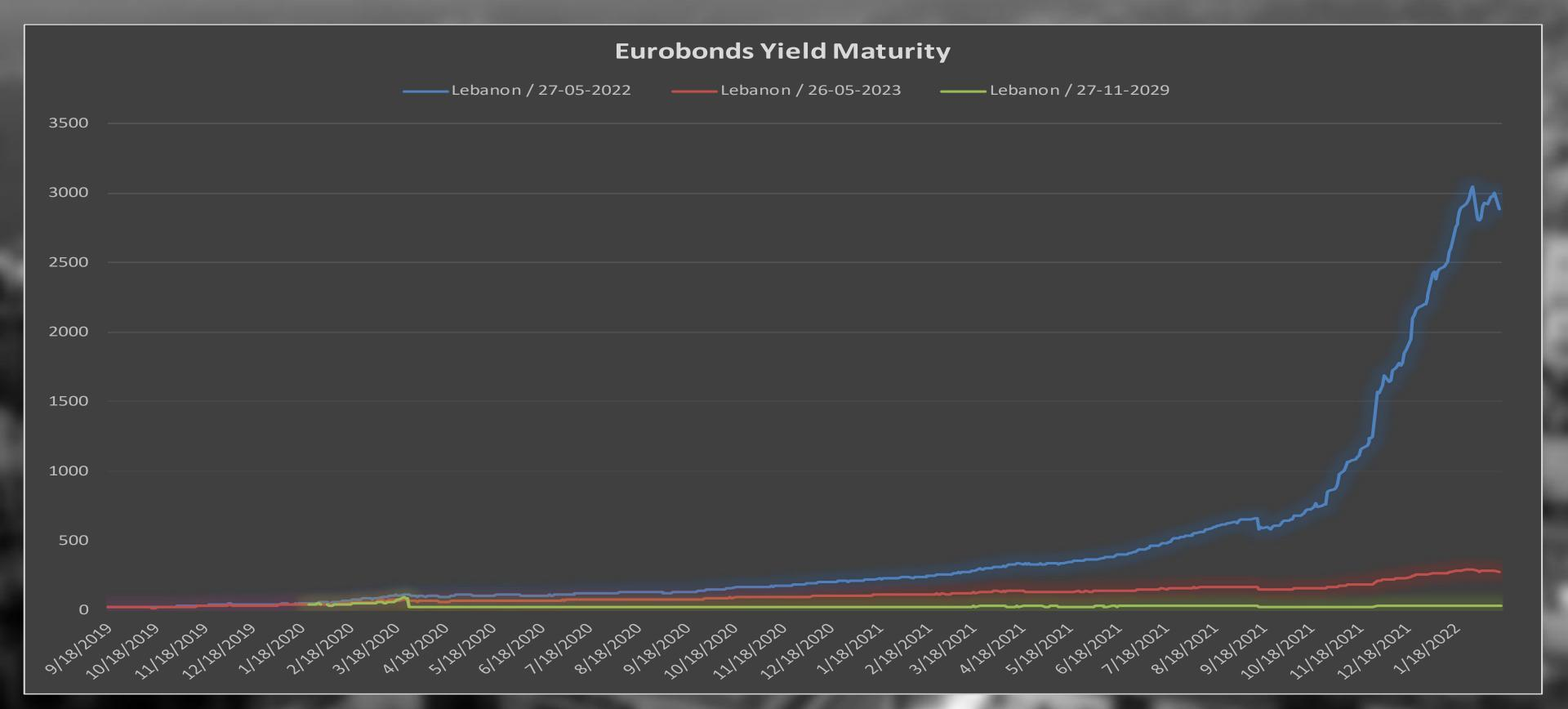
Domestic and International Currencies

Lebanon Eurobonds

		2/8/2022		2/10/2022		2/11/2022		2/15/2022		Daily % Change		Weekly % Change	
Reuters Ticker	Maturity	Closing Price	Closing Yield	Closing Price	Closing Yield	Closing Price	Closing Yield	Closing Price	Closing Yield	Price	Yield	Price	Yield
LB141987950=	5/27/2022	10.25	2945.977	10.25	3060.384	10.5	3008.403	11	2883.888	4.76%	-4.14%	7.32%	-2.11%
LB055923779=	10/4/2022	10.25	953.484	10.25	989.176	10.5	975.982	11	942.419	4.76%	-3.44%	7.32%	-1.16%
LB085936719=	1/27/2023	10.25	451.927	10.25	460.973	10.5	454.928	11	441.268	4.76%	-3.00%	7.32%	-2.36%
LB141987968=	5/26/2023	10.25	282.118	10.25	285.805	10.5	282.183	11	274.392	4.76%	-2.76%	7.32%	-2.74%
LB096952406=	10/16/2023	10.25	135.634	10.25	136.517	10.5	134.889	11	131.771	4.76%	-2.31%	7.32%	-2.85%
LB139634756=	4/22/2024	10.25	103.386	10.25	103.902	10.5	102.688	11	100.359	4.76%	-2.27%	7.32%	-2.93%
LB131364784=	11/4/2024	10.25	99.788	10.25	100.27	10.5	99.101	11	<i>96.74</i> 3	4.76%	-2.38%	7.32%	-3.05%
LB047173744=	12/3/2024	10.478	89.69	10.831	88.503	11.745	84.768	11. 4 29	86.241	<i>-</i> 2.69%	1.74%	9.08%	-3.85%
LB119641756=	2/26/2025	10.25	81.303	10.25	81.624	10.5	80.685	11	78.806	4.76%	-2.33%	7.32%	-3.07%
LB079315591=	6/12/2025	10.25	53.594	10.25	53.734	10.5	53.131	11	51.937	4.76%	-2.25%	7.32%	-3.09%
LB224218826=	1/15/2026	10.25	49.833	10.25	49.954	10.5	49.395	11	<i>4</i> 8.29	4.76%	-2.24%	7.32%	-3.10%
LB070782065=	11/27/2026	10.25	43.373	10.25	43.464	10.5	<i>4</i> 2.981	11	42.029	4.76%	-2.21%	7.32%	-3.10%
LB165508548=	8/1/2027	10.125	41.216	10.125	41.299	10.5	40.601	11	39.724	4.76%	-2.16%	8.64%	-3.62%
LB158623005=	3/23/2027	10.25	36.876	10.25	36.943	10.5	36.534	11	35.733	4.76%	-2.19%	7.32%	-3.10%
LB085936689=	11/29/2027	10.25	33.812	10.25	33.867	10.5	33.494	11	32.763	4.76%	-2.18%	7.32%	-3.10%
LB131367597=	11/3/2028	10.25	31.456	10.25	31.504	10.5	31.158	11	30.491	4.76%	-2.14%	7.32%	-3.07%
LB172080332=	3/20/2028	10.82	29.645	10.85	29.649	12.597	27.536	12.413	27.765	-1.46%	0.83%	14.72%	-6.34%
LB141987976=	5/25/2029	10.25	26.358	10.25	26.391	10.5	26.103	11	<i>25.54</i> 8	4.76%	-2.13%	7.32%	-3.07%
LB208390864=	11/27/2029	10.125	24.849	10.125	24.879	10.5	24.468	11	23.948	4.76%	-2.13%	8.64%	-3.63%
LB119641985=	2/26/2030	10.91	23.137	10.967	23.106	11.75	22.353	11.84	22.275	0.77%	-0.35%	8.52%	-3.73%
LB139634772=	4/22/2031	10.375	21.151	10.375	21.173	10.5	21.06	11	20.615	4.76%	-2.11%	6.02%	-2.53%
LB172080553=	11/20/2031	10.375	19.346	10.375	19.365	10.5	19.262	11	18.855	4.76%	-2.11%	6.02%	-2.54%
LB182423823=	5/17/2033	10.25	17.655	10.25	17.67	10.5	17.479	11	17.11	4.76%	-2.11%	7.32%	-3.09%
LB158623048=	3/23/2032	10.25	17.301	10.25	17.316	10.5	17.128	10.5	17.132	0.00%	0.02%	2.44%	-0.98%
LB182423807=	5/17/2034	10.25	15.648	10.25	15.66	10.5	15.491	10.5	15.494	0.00%	0.02%	2.44%	-0.98%

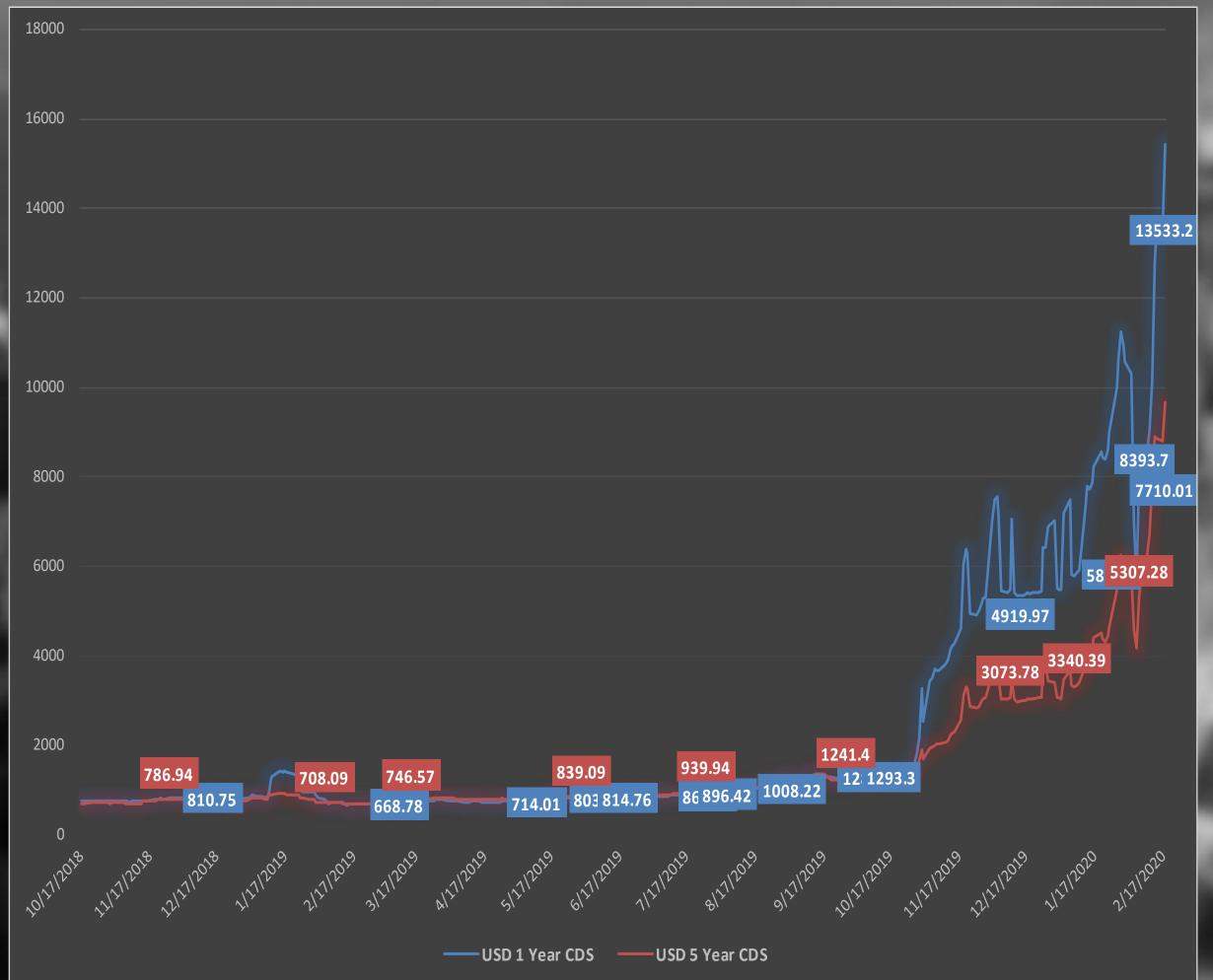


Lebanon Eurobonds



		2/8/2022		2/10/2022		2/11/2022		2/15/2022		Daily % Change		Weekly % Change	
Reuters Ticker	Maturity	Closing Price	Closing Yield	Price	Yield	Price	Yield						
LB141987950=	5/27/2022	10.25	2945.977	10.25	3060.384	10.5	3008.403	11	2883.888	4.76%	-4.14%	7.32%	-2.11%
LB141987968=	5/26/2023	10.25	282.118	10.25	285.805	10.5	282.183	11	274.392	4.76%	-2.76%	7.32%	-2.74%
LB208390864=	11/27/2029	10.125	24.849	10.125	24.879	10.5	24.468	11	23.948	4.76%	-2.13%	8.64%	-3.63%

Lebanon Credit Default Swaps



ŧ		USD 1 Year CDS	USD 5 Year CDS	USD 1 Year CDS	USD 5 Year CDS
P		Mid Spread Close	Mid Spread Close	% Daily Change	%Daily Change
	2/18/2020	15423.93	9664.63	13.97%	9.80%
ī	2/17/2020	13533.2	8802.15	1.57%	-0.67%
i	2/14/2020	13324.01	8861.35	4.25%	-0.42%
	2/13/2020	12781.08	8898.37	26.43%	14.10%
١	2/12/2020	10109.29	7798.62	11.84%	16.18%
ľ	2/11/2020	9038.85	6712.62	5.55%	7.73%
L	2/10/2020	8563.6	6230.9	11.07%	10.77%
۱	2/7/2020	7710.01	5624.93	-3.59%	5.99%
	2/6/2020	7997.16	5307.28	41.56%	27.59%
	2/5/2020	5649.24	4159.67	-19.29%	-8.97%
Ĺ	2/4/2020	6999.12	4569.71	-32.17%	-21.34%
	2/3/2020	10317.98	5809.53	-2.44%	-3.19%
٦	1/31/2020	10575.97	6000.92	-3.49%	-1.19%
	1/30/2020	10957.93	6073.28	-2.57%	-2.95%
ı	1/29/2020	11247.03	6257.59	5.90%	4.68%
	1/28/2020	10620.79	5977.72	5.98%	9.31%
	1/27/2020	10021.4	5468.58	11.54%	17.97%
	1/24/2020	8984.53	4635.67	4.59%	4.43%
	1/23/2020	8590.08	4438.83	2.34%	3.36%
		3 (0.4)			

Lebanese Private Sector Eurobonds

Lebanese Private Sector Eurobonds	Price	Yield	Spread
Bank Audi S.A.L/16-10-2023	45.38	<i>55.79</i>	59.07

← Table of Contents

Lebanon Credit Rating

Foreign Ratings	Fitch				
Short Term	С	8/23/2019			
Long Term	CC	12/12/2019			
Outlook	Neg	12/18/2018			

← Table of Contents Source: Reuters

Historic Credit Rating

Issuer Name	Rating Date	Sector	Subsector	Rating Source	Rating Scope	Rating	Rating Direction	Previous Rating
Lebanon, Republic of (Government	27-Jul-20	Public Administration	Executive, Legislative, and Other Genera	Moody's Long-term Issuer Rating	Domestic	С	Downgrade	Ca
Lebanon, Republic of (Government	27-Jul-20	Public Administration	Executive, Legislative, and Other Genera	Moody's Long-term Issuer Rating	Foreign	С	Downgrade	Ca
Lebanon, Republic of (Government	27-Jul-20	Public Administration	Executive, Legislative, and Other Genera	Moody's Most Recent Short-term	Foreign	(P)NP	Upgrade	0
Lebanon, Republic of (Government	18-Mar-20	Public Administration	Executive, Legislative, and Other Genera	Fitch Long-term Issuer Default Ra	Foreign	RD	Downgrade	С
Lebanon, Republic of (Government	9-Mar-20	Public Administration	Executive, Legislative, and Other Genera	Fitch Long-term Issuer Default Ra	Foreign	С	Downgrade	CC
Lebanon, Republic of (Government	21-Feb-20	Public Administration	Executive, Legislative, and Other Genera	Moody's Long-term Issuer Rating	Domestic	Ca	Downgrade	Caa2
Lebanon, Republic of (Government	21-Feb-20	Public Administration	Executive, Legislative, and Other Genera	Moody's Long-term Issuer Rating	Foreign	Ca	Downgrade	Caa2
Byblos Bank SAL	29-Jan-20	Finance and Insurance	Credit Intermediation and Related Activi	Fitch Long-term Issuer Default Ra	Foreign	WD	Downgrade	RD
Byblos Bank SAL	29-Jan-20	Finance and Insurance	Credit Intermediation and Related Activi	Fitch Short-term Issuer Default Ra	Foreign	WD	Downgrade	RD
Bank Audi SAL	29-Jan-20	Finance and Insurance	Credit Intermediation and Related Activi	Fitch Long-term Issuer Default Ra	Foreign	WD	Downgrade	RD
Bank Audi SAL	29-Jan-20	Finance and Insurance	Credit Intermediation and Related Activi	Fitch Short-term Issuer Default Ra	Foreign	WD	Downgrade	RD
Lebanon, Republic of (Government	12-Dec-19	Public Administration	Executive, Legislative, and Other Genera	Fitch Long-term Issuer Default Ra	Domestic	CC	Downgrade	CCC
Lebanon, Republic of (Government	12-Dec-19	Public Administration	Executive, Legislative, and Other Genera	Fitch Long-term Issuer Default Ra	Foreign	CC	Downgrade	CCC
Bank Audi SAL	12-Dec-19	Finance and Insurance	Credit Intermediation and Related Activi	Fitch Long-term Issuer Default Ra	Foreign	RD	Downgrade	CCC-
Bank Audi SAL	12-Dec-19	Finance and Insurance	Credit Intermediation and Related Activi	Fitch Short-term Issuer Default Ra	Foreign	RD	Downgrade	С
Byblos Bank SAL	11-Dec-19	Finance and Insurance	Credit Intermediation and Related Activi	Fitch Long-term Issuer Default Ra	Foreign	RD	Downgrade	CCC-
Byblos Bank SAL	11-Dec-19	Finance and Insurance	Credit Intermediation and Related Activi	Fitch Short-term Issuer Default Ra	Foreign	RD	Downgrade	С
Lebanon, Republic of (Government	5-Nov-19	Public Administration	Executive, Legislative, and Other Genera	Moody's Long-term Issuer Rating	Domestic	Caa2	Downgrade	Caa1
Lebanon, Republic of (Government	5-Nov-19	Public Administration	Executive, Legislative, and Other Genera	Moody's Long-term Issuer Rating	Foreign	Caa2	Downgrade	Caa1
Bank Audi SAL	29-Oct-19	Finance and Insurance	Credit Intermediation and Related Activi	Fitch Long-term Issuer Default Ra	Foreign	CCC-	Downgrade	CCC
Byblos Bank SAL	28-Oct-19	Finance and Insurance	Credit Intermediation and Related Activi	Fitch Long-term Issuer Default Ra	Foreign	CCC-	Downgrade	CCC

← Table of Contents Source: Reuter

Domestic and International Currencies

	Last
LBP=	1504.19
EUR=	1.1347
GBP=	1.3545
CHF=	0.924
JPY=	115.62
AUD=	0.7137
CAD=	1.2715
XAU=	1848.8
XAG=	2327

← Table of Contents Source: Reuters

