# CAPITAL MARKETS AUTHORITY

### End of Day Market Report



هـيئـة الاسـواق الـمـالـية CAPITAL MARKETS AUTHORITY

Thursday, October 27, 2022

\*\*\*\*\*\*\*

### **Table of Contents**

### Lebanon Eurobonds

# CAPITAL MARKETS AUTHORITY



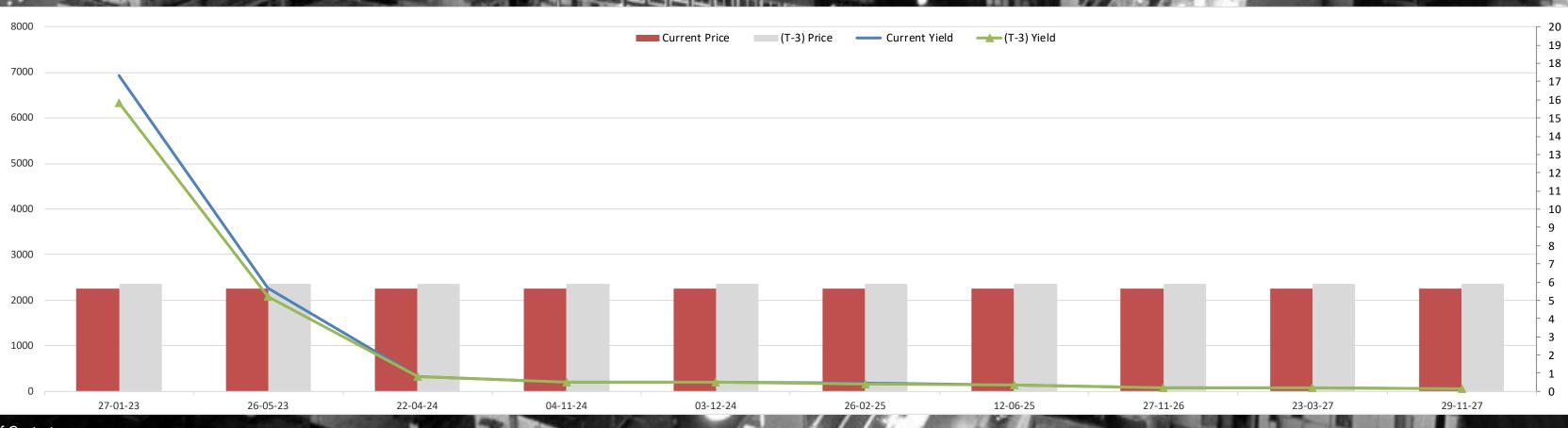
هيئة الاسواق المالية CAPITAL MARKETS AUTHORITY

### Lebanese Private Sector Eurobonds

### **Domestic and International Currencies**

## Lebanon Eurobonds

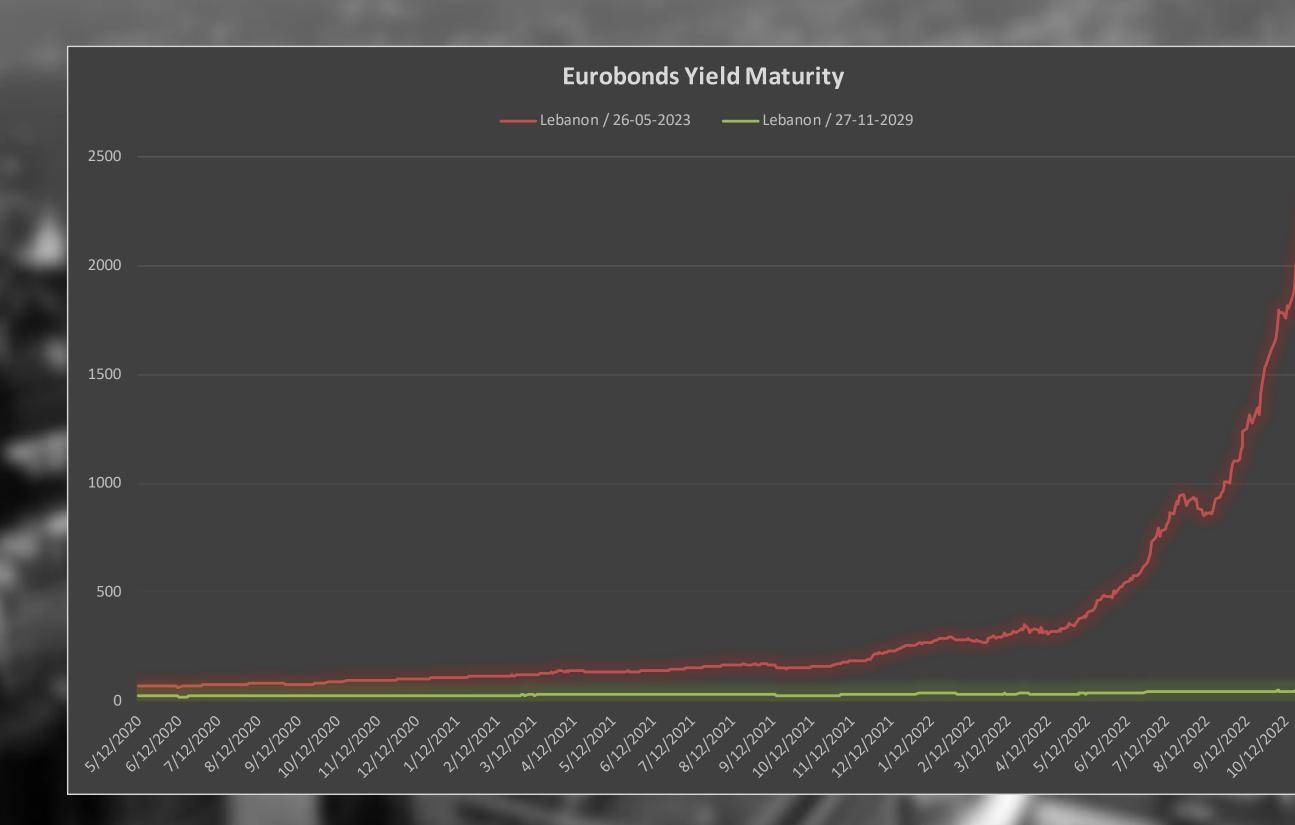
|                |                      |                               |                      |                      | A DECK   |                      |                      |                  |                 |                |  |  |        |       |
|----------------|----------------------|-------------------------------|----------------------|----------------------|--|----------------------|----------------------|------------------|-----------------|----------------|--|--|--------|-------|
|                |                      | 10/24/2022                    |                      | 10/25/2022           |  | 10/26/2022           |                      | 10/27/2022       |                 | Daily % Change |  | Weekly % Change  |        |       |
| Reuters Ticker |                      | Maturity                      | <b>Closing Price</b> | <b>Closing Yield</b> | <b>Closing Price</b>   | <b>Closing Yield</b> | <b>Closing Price</b> | Closing Yield Cl | osing Price Clo | osing Yield    | Price  | Yield  | Price  | Yield |
| LB085936719=   | Lebanon / 27-01-2023 | Friday, January 27, 2023      | 5.875                |                      | 5.75   |                      | 5.75                 |                  | 5.625           | 6942.529       | -2.17%   | 4.71%  | -4.26% | 9.54% |
| LB141987968=   | Lebanon / 26-05-2023 | Friday, May 26, 2023          | 5.875                | 2070.733             | 5.75   | 2140.231             | 5.75                 | 2168.069         | 5.625           | 2272.612       | -2.17%   | 4.82%  | -4.26% | 9.75% |
| LB139634756=   | Lebanon / 22-04-2024 | Monday, April 22, 2024        | 5.875                | 318.111              | 5.75   | 322.803              | 5.75                 | 323.745          | 5.625           | 329.567        | -2.17%   | 1.80%  | -4.26% | 3.60% |
| LB131364784=   | Lebanon / 04-11-2024 | Monday, November 4, 2024      | 5.875                | 203.085              | 5.75   | 205.628              | 5.75                 | 206.023          | 5.625           | 209.047        | -2.17%   | 1.47%  | -4.26% | 2.94% |
| LB047173744=   | Lebanon / 03-12-2024 | Tuesday, December 3, 2024     | 5.875                | 192.406              | 5.75   | 194.773              | 5.75                 | 195.128          | 5.625           | 197.929        | -2.17%   | 1.44%  | -4.26% | 2.87% |
| LB119641756=   | Lebanon / 26-02-2025 | Wednesday, February 26, 2025  | 5.875                | 167.125              | 5.75   | 169.09               | 5.75                 | 169.36           | 5.625           | 171.657        | -2.17%   | 1.36%  | -4.26% | 2.71% |
| LB079315591=   | Lebanon / 12-06-2025 | Thursday, June 12, 2025       | 5.875                | 142.971              | 5.75   | 144.575              | 5.75                 | 144.774          | 5.625           | 146.625        | -2.17%   | 1.28%  | -4.26% | 2.56% |
| LB070782065=   | Lebanon / 27-11-2026 | Friday, November 27, 2026     | 5.875                | 82.918               | 5.75   | 83.731               | 5.75                 | 83.799           | 5.625           | 84.701         | -2.17%   | 1.08%  | -4.26% | 2.15% |
| LB158623005=   | Lebanon / 23-03-2027 | Tuesday, March 23, 2027       | 5.875                | 75.836               | 5.75   | 76.566               | 5.75                 | 76.623           | 5.625           | 77.429         | -2.17%   | 1.05%  | -4.26% | 2.10% |
| LB085936689=   | Lebanon / 29-11-2027 | Monday, November 29, 2027     | 5.875                | 64.188               | 5.75   | 64.787               | 5.75                 | 64.828           | 5.625           | 65.482         | -2.17%   | 1.01%  | -4.26% | 2.02% |
| LB172080332=   | Lebanon / 20-03-2028 | Monday, March 20, 2028        | 5.875                | 53.094               | 5.75   | 53.574               | 5.75                 | 53.602           | 5.625           | 54.122         | -2.17%   | 0.97%  | -4.26% | 1.94% |
| LB131367597=   | Lebanon / 03-11-2028 | Friday, November 3, 2028      | 5.875                | 60.022               | 5.75   | 60.576               | 5.75                 | 60.612           | 5.625           | 61.215         | -2.17%   | 0.99%  | -4.26% | 1.99% |
| LB141987976=   | Lebanon / 25-05-2029 | Friday, May 25, 2029          | 5.875                | 48.063               | 5.75   | 48.492               | 5.75                 | 48.515           | 5.625           | 48.976         | -2.17%   | 0.95%  | -4.26% | 1.90% |
| LB208390864=   | Lebanon / 27-11-2029 | Tuesday, November 27, 2029    | 5.875                | 44.281               | 5.75   | 44.671               | 5.75                 | 44.691           | 5.625           | 45.11          | -2.17%   | 0.94%  | -4.26% | 1.87% |
| LB119641985=   | Lebanon / 26-02-2030 | Saturday, January 0, 1900     | 5.875                | 42.639               | 5.75   | 43.013               | 5.75                 | 43.031           | 5.625           | 43.432         | -2.17%   | 0.93%  | -4.26% | 1.86% |
| LB139634772=   | Lebanon / 22-04-2031 | Tuesday, April 22, 2031       | 5.875                | 36.339               | 5.75   | 36.652               | 5.75                 | 36.665           | 5.625           | 36.998         | -2.17%   | 0.91%  | -4.26% | 1.81% |
| LB172080553=   | Lebanon / 20-11-2031 | Thursday, November 20, 2031   | 5.875                | 33.838               | 5.75   | 34.127               | 5.75                 | 34.138           | 5.625           | 34.445         | -2.17%   | 0.90%  | -4.26% | 1.79% |
| LB158623048=   | Lebanon / 23-03-2032 | Tuesday, March 23, 2032       | 5.89                 | 32.483               | 5.84   | 32.599               | 5.842                | 32.605           | 5.837           | 32.636         | -0.09%   | 0.10%  | -0.90% | 0.47% |
| LB182423823=   | Lebanon / 17-05-2033 | Tuesday, May 17, 2033         | 5.875                | 28.731               | 5.75   | 28.972               | 5.75                 | 28.98            | 5.625           | 29.235         | -2.17%   | 0.88%  | -4.26% | 1.75% |
| LB182423807=   | Lebanon / 17-05-2034 | Wednesday, May 17, 2034       | 5.875                | 26.09                | 5.75   | 26.307               | 5.75                 | 26.314           | 5.625           | 26.543         | -2.17%   | 0.87%  | -4.26% | 1.74% |
| LB131365462=   | Lebanon / 02-11-2035 | Friday, November 2, 2035      | 5.875                | 23.005               | 5.75   | 23.195               | 5.75                 | 23.2             | 5.625           | 23.399         | -2.17%   | 0.86%  | -4.26% | 1.71% |
| LB208390813=   | Lebanon / 27-07-2035 | Friday, July 27, 2035         | 5.875                | 23.508               | 5.75   | 23.702               | 5.75                 | 23.708           | 5.625           | 23.912         | -2.17%   | 0.86%  | -4.26% | 1.72% |
| LB158623030=   | Lebanon / 23-03-2037 | Monday, March 23, 2037        | 5.875                | 20.672               | 5.75   | 20.841               | 5.75                 | 20.846           | 5.625           | 21.023         | -2.17%   | 0.85%  | -4.26% | 1.70% |
|                | Average of Price     | s & Yields                    | 5.88                 | 440.36               | 5.75   | 454                  | 5.75                 | 458.24           | 5.63            | 477.33         | -2.08%   | 1.35%  | -4.11% | 2.72% |
|                | 11 10 10             | A DESCRIPTION OF THE OWNER OF | Call Provident       | STATE OF BELLEVILLE  | and the second sec |                      | - 255 107            | THE TOP LET      | Panel ( 35 /    | 2              | and the local division of the local division | Area and a second s |        | ALTER |



øT.

1

### Lebanon Eurobonds

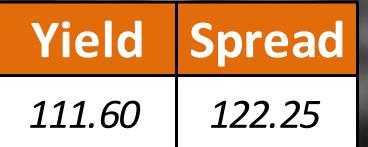


|                       |           | 10/24/2022    | 10/25                | /2022                | 10/26                |                      |                      |        |
|-----------------------|-----------|---------------|----------------------|----------------------|----------------------|----------------------|----------------------|--------|
| <b>Reuters Ticker</b> | Maturity  | Closing Price | <b>Closing Yield</b> | <b>Closing Price</b> | <b>Closing Yield</b> | <b>Closing Price</b> | <b>Closing Yield</b> | Closin |
| LB141987968=          | 5/26/2023 | 5.875         | 2070.733             | 5.75                 | 2140.231             | 5.75                 | 2168.069             |        |
| LB158623005=          | 3/23/2027 | 5.875         | 75.836               | 5.75                 | 76.566               | 5.75                 | 76.623               |        |



### Lebanese Private Sector Eurobonds

### Lebanese Private Sector Eurobonds Price Bank Audi S.A.L/16-10-2023 42.50



# Historic Credit Rating

| Issuer Name                      | Rating Date | Sector                | Subsector Rating Source  | Rating Scope | Rating | <b>Rating Direction</b> | Previous Rating |
|----------------------------------|-------------|-----------------------|--|--------------|--------|-------------------------|-----------------|
| Lebanon, Republic of (Government | 27-Jul-20   | Public Administration | Executive, Legislative, and Other Genera Moody's Long-term Issuer Rating   | Domestic     | С      | Downgrade               | Са              |
| Lebanon, Republic of (Government | 27-Jul-20   | Public Administration | Executive, Legislative, and Other Genera Moody's Long-term Issuer Rating   | Foreign      | С      | Downgrade               | Ca              |
| Lebanon, Republic of (Government | 27-Jul-20   | Public Administration | Executive, Legislative, and Other Genera Moody's Most Recent Short-term    | Foreign      | (P)NP  | Upgrade                 | 0               |
| Lebanon, Republic of (Government | 18-Mar-20   | Public Administration | Executive, Legislative, and Other Genera Fitch Long-term Issuer Default Ra | Foreign      | RD     | Downgrade               | С               |
| Lebanon, Republic of (Government | 9-Mar-20    | Public Administration | Executive, Legislative, and Other Genera Fitch Long-term Issuer Default Ra | Foreign      | С      | Downgrade               | CC              |
| Lebanon, Republic of (Government | 21-Feb-20   | Public Administration | Executive, Legislative, and Other Genera Moody's Long-term Issuer Rating   | Domestic     | Са     | Downgrade               | Caa2            |
| Lebanon, Republic of (Government | 21-Feb-20   | Public Administration | Executive, Legislative, and Other Genera Moody's Long-term Issuer Rating   | Foreign      | Са     | Downgrade               | Caa2            |
|                                  |             |                       |  |              |        |                         |                 |
|                                  |             |                       |  |              |        |                         |                 |
|                                  |             |                       |  |              |        |                         |                 |
|                                  |             |                       |  |              |        |                         |                 |
|                                  |             |                       |  |              |        |                         |                 |
|                                  |             |                       |  |              |        |                         |                 |
|                                  |             |                       |  |              |        |                         |                 |
|                                  |             |                       |  |              |        |                         |                 |
|                                  |             |                       |  |              |        |                         |                 |
|                                  |             |                       |  |              |        |                         |                 |
|                                  |             |                       |  |              |        |                         |                 |
|                                  |             |                       |  |              |        |                         |                 |
|                                  |             |                       |  |              |        |                         |                 |
|                                  |             |                       |  |              |        |                         |                 |

### Domestic and International Currencies

|      | Last   |
|------|--------|
| LBP= | 1505.5 |
| EUR= | 1.0037 |
| GBP= | 1.1565 |
| CHF= | 0.9893 |
| JPY= | 146.26 |
| AUD= | 0.6457 |
| CAD= | 1.3603 |
| XAU= | 1661.1 |
| XAG= | 1936   |

# **RESEARCH@CMA.GOV.LB** WARDIYEH, HAMRA ROME STREET BUILDING CAPITAL MARKET AUTHORITY P.O. BOX: 5358 T +961.1.735500 Thank you 10000 CALL OF



